

N to N Quarter Wave Lightning Protector 2.0 to 2.5 GHz



Features:

- **→ Low VSWR**
- **→ Low Insertion Loss**
- + 60 kA Surge Protection
- Bi-directional Protection
- + Rugged and Weatherproof

RF Specifications

→ Nominal Impedance 50Ω

Frequency	VSWR	Loss (dB)
(GHz)	typ / max	typ / max
2.0 - 2.5	1.05 / 1.15	0.05 / 0.10

→ Return Loss (dB typ/min): 32.3/23.1

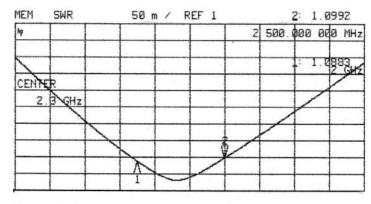
→ RF Power: 0.5kW_{avg}/4kW_{pk}

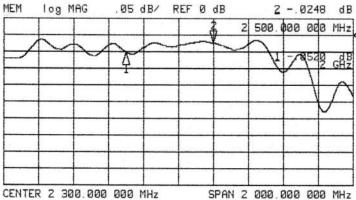
Transient Specifications

(1.2X50μs Voltage / 8X20μs Current waveform)

→ Maximum Transient: 60 kA_{ok}

Let Through (V_{peak}/μJ): 7V/7μJ
Input: 6kV/3kA Output: into 50Ω



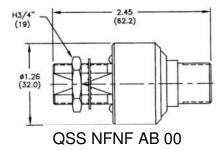


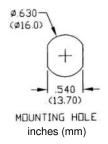
Typical VSWR and Insertion Loss

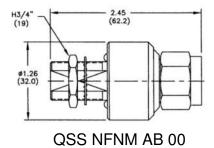


Mechanical Specifications

- + Mounting/Grounding: φ.625 (15.9) bulkhead mount with environmental gasket. Grounding can also be via a bracket or wire lug to the bulkhead connector.
- → Weight: 0.3 pounds typ / 140 g typ







Material and Finish

Component	Material	Finish
Outer Parts	Brass	Guardplate™
Center Contact	BeCu	Gold
Insulator	PTFE	-
Gasket	Si Rubber	-

Guardplate[™] is an alloy finish with the PIM and conductivity of Silver and the durability and antitarnish properties of Nickel.

Environmental Specifications

Temperature Range	-40oC to +90oC
Salt Fog	MIL-STD-202 Method 101D / Condition B (35oC/96 hrs)
Immersion	MIL-STD-202 Method 104A / Condition A (65oC to 25oC w/NaCl – 2 cycles)
Moisture Resistance	MIL-STD-202 Method 106E (65 oC/98% RH condensing/240 hrs)
Temperature Shock	MIL-STD-202 Method 107D / Condition B-1 (25 cycles -65oC to +125oC)
Life (Elevated Temperature)	MIL-STD-202 Method 108A / Condition A (96 hours at 100oC)
Dust and Waterproof Rating	IEC529 IP68 (dust-tight and water proof 24 hrs / 1 m)
Vibration	MIL-STD-202 Method 204D / Condition D (10Hz-2kHz 0.06"DA/20g)
Mechanical Shock	MIL-STD-202 Method 213 / Condition A (50g/11ms ~24")

Part Number

